

Squeeze all of the air out of a small, clean, empty plastic bottle. Don't be afraid to squish it!



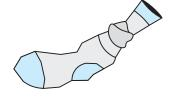
2 Step Two

Push the bottle inside of the sock.



3) Step Three

Tie a knot at the open end of the sock to enclose the bottle inside.



Safety Reminder

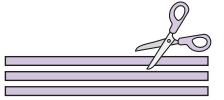
Always supervise pets while playing with enrichment toys.





Lay the towel down on a hard, flat surface. Using scissors, cut wthree strips that are each two to three inches wide.

Remember: Scissors are sharp – don't be afraid to ask for help!



2 Step Two

Ensure the strips are at equal length and knot them together at one end, leaving a four inch tail.



3) Step Three

Under the knot, braid the strips until you reach the middle. At the middle, tie a second knot. Continue braiding underneath the second knot, until there are four inches remaining. Tie one last knot to close the braid, leaving a four inch tail.



Safety Reminder

This activity requires scissors – supervision is advised. Always supervise pets while playing with enrichment toys.



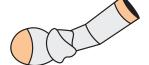


Push the tennis ball inside of the sock.



2 Step Two

Knot the sock to hold the ball tightly at the tie end.



3 Step Three

Using scissors, cut one inch strips along the ankle end of the sock.

*Remember: Scissors are sharp – don't be afraid to ask for help!



Safety Reminder

This activity requires scissors – supervision is advised. Always supervise pets while playing with enrichment toys.





Place a handful of dog food or dog treats at the bottom of an empty, clean margarine container.



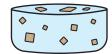
2) Step Two

Fill the container with clean water and place it into the freezer until the water is frozen.



3) Step Three

Remove the ice and dog food mixture from the margarine container and serve to your dog!



Safety Reminder

Always supervise pets while playing with enrichment toys.

